


Gloria and her mum are looking at some wild animals. Listen to the conversation. Choose the best answer by blackening the circle.

Mum can see _ 1









O A.


B.

 \circ C.

Gloria and her mum can see







Α.

 \bigcirc B. O C.


3 How many lions are there?

O A. 6


O B. 13

O C. 16

Now, Gloria and her mum can see _____.







O A.

 \bigcirc В. O C.

Mum's favourite animal is _____. 5

- A. a panda
- O B. a hippo
- O C. a tiger

Audio Script

Gloria and her mum are looking at some wild animals. Listen to the conversation. The conversation will be played two times. When you hear a beep (beep), answer the question. You now have 30 seconds to look at the questions. (30-second music) The conversation will begin now.

[Mum : What animals do you like, Gloria?

Gloria : I like zebras.

: Oh, look! I can see four under that tree! Mum

Gloria : Wowl Great!

Narrator: Question 1: Mum can see _____. (beep) (8-second pause)

: I can see some hippos too! Mum : How many can you see? Gloria

: I can see twelve hippos. They are in the water. Mum

: Ah, yes. I can see them too. Gloria

Narrator: Question 2: Gloria and her mum can see _____. (beep) (8-second pause)

Gloria : Mum, look! I can see some lions! Mum : Oh, there are sixteen lions.

Narrator: Question 3: How many lions are there? (beep) (8-second pause)

: Look in the tree! There is a monkey! Gloria Mum : No, look, there are two monkeys.

Gloria : Yes, they are funny!

Narrator: Question 4: Now, Gloria and her mum can see _____. (beep) (8-second pause)

Gloria : What animals do you like, Mum?

: My favourite animal is black and white. It is big and cute too! Mum

Narrator: Question 5: Mum's favourite animal is _____ . (beep) (8-second pause)]

Listen to the conversation again and check your answers. The conversation will

begin now.

(Repeat [] without pauses.)

Answer Key

1 C 2 B 3 C 4 A 5 A