
Class Party

by Rachel Tandy

illustrated by Jamie Smith





PAIRED READ

Our Classroom Rules

STRATEGIES & SKILLS

Comprehension

Strategy: Visualize

Skill: Key Details

Content Standards

Social Studies

Civics

High-Frequency Words

does, not, school, what

Phonics

Short a Word count: 296**

**The total word count is based on words in the running text and headings only. Numerals and words in captions, labels, diagrams, charts, and sidebars are not included.



Copyright © The McGraw-Hill Companies, Inc.

All rights reserved. No part of this publication may be reproduced or distributed in any form or by any means, or stored in a database or retrieval system, without the prior written consent of The McGraw-Hill Companies, Inc., including, but not limited to, network storage or transmission, or broadcast for distance learning.

Send all inquiries to: McGraw-Hill Education Two Penn Plaza New York, New York 10121

ISBN: 978-0-02119687-6 MHID: 0-02-119687-7

Printed in the United States.

1 2 3 4 5 6 7 8 9 DOC 17 16 15 14 13 12

Genre Realistic Fiction



Essential QuestionWhat do you do at your school?

Class Party

by Rachel Tandy illustrated by Jamie Smith



Chapter I How Can We Celebrate? 2
Chapter 2 How Can Eve Help?9
Respond to Reading
READ Our Classroom Rules
Focus On Social Studies

Chapter 1 How Can We Celebrate?

Mrs. Lopez has a question for her class.

"What happened last week?" she asks.

"We won the spelling bee!" everyone says.



"What can we do to celebrate?" asks Mrs. Lopez.

"We can have a party," Mark answers.

"That's a good idea," says Mrs. Lopez.



"A party at school will be fun!" says Kate.

All the children are excited. They cannot wait for the party.





Mrs. Lopez talks to the class about the party.


"We will need food and drinks for our party. How can we get those things?" asks Mrs. Lopez.

The children think about it.

"We can all bring something," says Juan.

"That's a good idea, Juan," says Mrs. Lopez.

The children take turns. Juan says he will bring drinks. Luke wants to bring apples.






"I can make popcorn," says Mark.

"And I can bring muffins," says Kate. "My mom will help me make them."

"I can bring plates and napkins," says Max.

"I can bring the cups," Jack adds.





Everyone is excited, but Eve does not say anything.

"What's wrong?" asks Mrs. Lopez.

"There's nothing left for me to bring!" says Eve. "I want to help too."



Then Luke has an idea.

"We will need party hats," he says. "You can bring the party hats, Eve!"



"I like party hats," says Eve. "I will make them. That's how I can help!"

"That's a good idea," says Mrs. Lopez. "If we all help out, it will be a great party!"





Retell

Use your own words to tell the important details in *Class Party*.



Text Evidence

- I. Look at page 7. How does Mrs. Lopez keep a record of the children's ideas? Key Details
- 2. Look at page 9. Why does Mrs. Lopez ask Eve what is wrong? Key Details
- 3. Is *Class Party* nonfiction or fiction? Why? Genre



Genre Nonfiction

Compare Texts

Read about classroom rules.

We follow rules in the classroom.
Rules can help us. We raise our hands to talk one at a time.
Then everyone can hear what we have to say.







We share things in the classroom. We share the paper, pens, and glue. Then everyone can use them.

What rules do you have in your classroom?



Make Connections

What rules are the same in *Our* Classroom Rules and in Class Party?

Text to Text

Focus on Social Studies

Purpose To learn how following the rules of a game help us have fun

What to Do

Pick a game you like to play with your friends at school.

Step 2 Draw a chart like this one.

Rules	How they help us

Write two rules for the game on the chart. Write how following the rules makes the game more fun.

Literature Circles

Thinkmark

Setting

Where does *Class Party* happen? When does *Class Party* happen?

Characters

Who are the characters?
How would you describe Eve?

Conclusions

What did you learn about sharing?
What did you learn about classroom rules?